

November 3, 2023

Daily Currency & Commodities Outlook

		Daily Reco	ommendatio	ns		
Commodity/Index	Expiry	Action	Entry	Target	Stop Loss	Time Frame
Copper	November	Buy	708.50-709	715	705	Intraday
USDINR	November	Sell	83.32-83.33	83.15	83.40	Intraday

Research Analysts

Daily Snapshot



News and Developments

- Spot gold prices edged higher amid soft dollar and decline in US 10-year treasury yields. Dollar slipped on bets that Federal Reserve is done raising interest rates. Further, data showed US weekly jobless claims rose moderately as the labor market continued to show few signs of slowdown
- Initial claims for state unemployment benefits rose 5,000 to a seasonally adjusted 217,000 for the week ended 28th October. The number of people receiving benefits after an initial week of aid, advanced 35,000 to 1.818 million during the week ending October 21, highest level for continuing claims since mid-April.
- As per CME Fedwatch tool expectations for Fed to keep rate steady at the next meeting increased to 80.4% from 79.5% a day ago while, prospects for increase by 25bps in December meeting stood at 19.6%
- Yield on benchmark US 10-year treasury note decline to 4.661% and 2-year treasury yield, which typically moves in step with interest rate expectations edged up to 4.991%. Yields extended their fall after data showed number of people filling for jobless claims increased moderately
- Crude oil prices rallied on soft dollar and as risk appetite returned to markets after major central banks kept benchmark interest rates on hold. Further, investors were watching for developments in the Middle East, as wider conflicts could disrupt supplies around region
- Copper prices ended on positive note amid weak dollar and rise in risk appetite in the global markets. Further, prices rallied on decline in copper stockpiles at LME registered warehouses. Meanwhile, sharp upside was capped as China's and US factory activity contracted in October
- The Bank of England joined other major central banks in holding rates steady and stressed that it did not expect to start cutting them any time

soon

	e			
Commodity	LTP (₹)	Change	LTP (\$)	Change
Gold	60890	0.17%	1985.78	0.16%
Silver	71400	0.14%	22.77	-0.80%
Copper	714.1	0.45%	8143.00	0.41%
Aluminium	207.3	-0.36%	2227.50	-0.40%
Zinc	223.0	-0.27%	2478.00	-0.88%
Lead	186.7	0.27%	2123.00	0.90%
WTI Crude Oil	6876	1.78%	82.46	2.51%
US Nat Gas	288.8	-0.89%	3.47	-0.63%

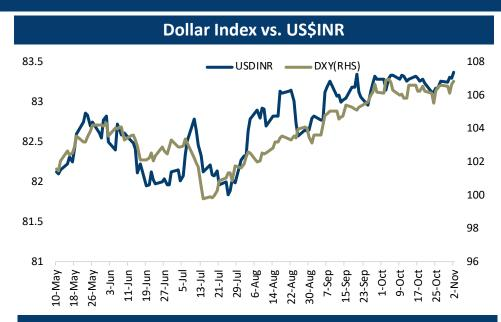
Domestic Currencies						
Futures	Close	% Change	Open Interest	Change in Ol	Volume	Change in Vol
USDINR (27th Oct)	83.31	-0.07%	5534525	40587	1443332	-174502
EURINR (27th oct)	88.67	0.73%	130024	2911	241865	-4745
CBPINR (27th Oct)	101.62	0.40%	168407	3893	204479	10258

Daily Strategy Follow-up						
Commodity/Index	Expiry	Action	Entry	Target	Stoploss	Comment
Orude Oil	November	Buy	6750-6760	6900	6680	Target Achieved
USDINR	November	Sell	83.30-83.32	83.15	83.40	Exit

Source: Bloomberg, Reuters, ICICI Direct Research

Currency Outlook







Rupee Outlook

- Rupee appreciated from its all time lows on Thursday as the US treasury
 yields fell and the dollar index softened after the Federal reserve left
 rates unchanged. Further, weaker than expected weekly jobless claims
 data from US also weighed on the dollar index.
- Rupee is expected to hold its ground and appreciate towards 83.10 on improving risk appetite and softness in the dollar. Further, increasing probability of Fed pause in its December policy would also restrict the upside in the dollar. Meanwhile, investors will focus on key US Non-Farm payroll data due today. USDINR is likely to dip towards 83.10, as long as it trades under 83.40. Only a move above 83.40 would rally towards 83.50.

Euro and Pound Outlook

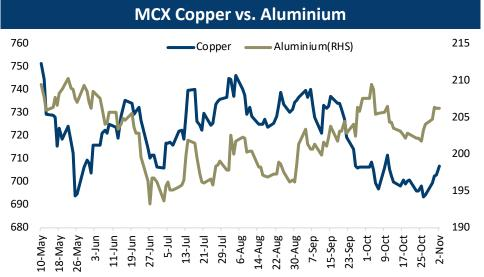
- The Euro moved above the 1.06 mark amid weakness in the dollar. But the weaker economic numbers from the Eurozone restricted its gains. The pair is expected find support near 1.0590 and move higher towards 1.0660 amid softness in the dollar and improved risk appetite in the global equities. EURINR is likely to hold the support near 88.14 and move higher towards 88.90.
- Pound gained more than 0.40% on Thursday after the BOE kept rates at 5.25% and emphasized to hold the rates at current levels for longer period. The pair is expected to hold its gains due to softness in the dollar and increasing expectation that the BOE will continues to hold rates amid forecast of higher inflation. GBPUSD is likely to rise towards 1.2240, as long as it holds 1.2140 mark. GBPINR is expected to hold the key support near 101.20 and inch higher towards 101.80 levels.

Source: Bloomberg, Reuters, ICICI Direct Research

Metal's Outlook







Bullion Outlook

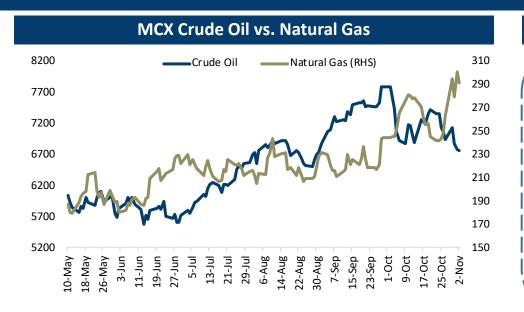
- Spot gold is likely rise back towards \$2000 levels as long as its sustains above \$1975 level as dollar is losing its steam after US Federal Reserve kept its policy unchanged for 2nd consecutive time reinforcing expectations that Fed is done with raising its policy rate. Further, demand for safe haven may increase on fear that conflict between Hamas and Israel is escalating and may spill over and trigger another multi-front war in the region. Moreover after Jordan, Bahrain recalled its ambassador to Israel and cut all economic ties with country
- MCX Gold prices is likely to move north towards 61,200 level as long as it trades above the support level of 60,600 levels
- MCX Silver is expected to rise further till 72,000 level as long as it sustains above 70,700 level.

Base Metal Outlook

- Copper prices are expected to trade with positive bias on weak dollar, decline in LME and SHFE stocks and rise in risk appetite in the global markets. Dollar to stay on backfoot as investors bet that US Fed is most likely done with rate hike campaign. Meanwhile, investors will remain cautious ahead of US non-farm payrolls report due today to get more cues on interest rate trajectory.
- MCX Copper is likely to rise towards 715 level, as long as it stays above 705 level. A move above 715 would open the doors towards 720 levels.
- MCX aluminium is expected to rise back towards near 207 level as long as it stays above 205.0 level

Energy Outlook





Daily Commodity Pivot Levels					
Commodity	S2	S1	Pivot	R1	R2
Gold	60602	60746	60894	61038	61186
Silver	70493	70947	71566	72020	72639
Copper	710.6	712.3	714.0	715.7	717.4
Aluminium	206.8	207.0	207.5	207.8	208.3
Zinc	220.3	221.7	224.3	225.7	228.3
Lead	185.9	186.3	186.9	187.3	188.0
Orude Oil	6629	6753	6820	6944	7011
Nat Gas	281	285	288	292	296

Energy Outlook

- NYMEX Crude oil is expected to hold the support near \$81.0 and rise back towards \$84.0 level amid weakness in dollar and on worries that rising conflict in Middle East could disrupt supply. Additionally, Job figures from US are likely to indicated that labor market is cooling down gradually, which could ease pressure on inflation; providing room for Fed to forgo rate hike campaign. Moreover, top oil exporter Saudi Arabia is expected to reconfirm an extension of its voluntary oil-output cut of 1 mbpd through December
- MCX Crude oil is likely to hold support near 6750 levels and move north towards 7000 levels.
- MCX Natural gas is expected to dive towards 280 level as long as it trades below 295 level

Daily Currency Pivot Levels					
Futures	S2	S1	Pivot	R1	R2
US\$INR (Oct)	83.18	83.25	83.29	83.36	83.40
US\$INR (Nov)	83.29	83.34	83.37	83.42	83.45
EURINR (Oct)	88.14	88.41	88.55	88.82	88.96
EURINR (Nov)	88.34	88.59	88.73	88.98	89.12
GBPINR (Oct)	101.09	101.35	101.50	101.77	101.92
GBPINR (Nov)	101.32	101.53	101.64	101.85	101.96
JPYINR (Oct)	55.51	55.59	55.65	55.73	55.80
JPYINR (Nov)	55.86	55.94	55.99	56.07	56.13

Key Parameters



	Major Currency	Pairs	
Currencies	Close	Pvs. Close	% Change
DXY	106.12	106.88	-0.71%
US\$INR	83.25	83.29	-0.05%
EURUSD	1.0622	1.0570	0.49%
EURINR	88.44	87.86	0.66%
(BPUSD	1.2203	1.2152	0.42%
GBPINR	101.45	101.11	0.33%

	10 year government - G	lobal Bonds Yi	elds
Country	Close	Pvs. Close	Change
India	7.324	7.359	-0.035
US	4.659	4.734	-0.0751
Germany	2.717	2.764	-0.047
UK	4.382	4.499	-0.117
Japan	0.926	0.961	-0.035

US Crude Stocks Change (Barrels)					
Release Date	Time (IST)	Actual	Forecast		
11/1/2023	8:00 PM	0.8M	1.5M		
10/25/2023	8:00 PM	1.4M	-0.5M		
10/18/2023	8:00 PM	-4.5M	-0.5M		
10/12/2023	8:00 PM	10.2M	-0.4M		
10/4/2023	8:00 PM	-2.2M	-0.1M		
9/27/2023	8:00 PM	-2.2M	-0.7M		
9/20/2023	8:00 PM	-2.1M	-1.3M		

LME Warehouse Stocks (Tonnes)					
Commodity	Current Stock	Change in Stock	% Change		
Copper	170825	-3575	-2.05%		
Aluminium	470700	-2000	-0.42%		
Zinc	82200	-500	-0.60%		
Lead	129650	1300	1.01%		
Nickel	43050	-1734	-3.87%		

Economic Calendar



Date & Time (IST)	Country	Data & Events	Actual	Expected	Previous	Impact
Monday, October 30, 2023						
All Day	Europe	German Prelim CPI m/m	0.00%	0.20%	0.30%	High
1:30 PM	Europe	Spanish Flash CPI y/y	3.50%	3.80%	3.50%	Medium
2:30 PM	Europe	German Prelim GDP q/q	-0.10%	-0.20%	0.00%	Medium
Tuesday, October 31, 2023						
7:00 AM	China	Manufacturing PMI	49.5	50.2	50.2	High
7:00 AM	China	Non-Manufacturing PMI	50.6	51.8	51.7	High
Tentative	Japan	BOJ Policy Rate	-0.10%	-0.10%	-0.10%	High
3:30 PM	Europe	CPI Flash Estimate y/y	2.90%	3.10%	4.30%	Medium
6:00 PM	US	Employment Cost Index q/q	1.10%	1.00%	1.00%	High
7:15 PM	US	Chicago PMI	44	45	44.1	Medium
7:30 PM	US	CB Consumer Confidence	102.6	100.1	103	High
Wednesday, November 01, 2023						
7:15 AM	China	Caixin Manufacturing PMI	49.5	50.8	50.6	Medium
5:45 PM	US	ADP Non-Farm Employment Change	113K	141K	89K	High
7:30 PM	US	ISM Manufacturing PMI	46.7	49	49	High
7:30 PM	US	JOLTS Job Openings	9.55M	9.27M	9.61M	High
8:00 PM	US	Crude Oil Inventories	0.8M	1.5M	1.4M	Medium
11:30 PM	US	Federal Funds Rate	5.50%	5.50%	5.50%	High
Thursday, November 02, 2023						
5:30 PM	UK	Official Bank Rate	5.25%	5.25%	5.25%	High
6:00 PM	US	Unemployment Claims	217K	210K	210K	High
Friday, November 03, 2023						
7:15 AM	China	Caixin Services PMI	50.4	51.2	50.2	Medium
6:00 PM	US	Average Hourly Earnings m/m	-	0.30%	0.20%	High
6:00 PM	US	Non-Farm Employment Change	-	182K	336K	High
6:00 PM	US	Unemployment Rate	-	3.80%	3.80%	High
7:30 PM	US	ISM Services PMI	-	53.2	53.6	High

Source: Bloomberg, Reuters, ICICI Direct Research





Pankaj Pandey Head – Research pankaj.pandey@icicisecurities.com

ICICI Direct Research Desk,

ICICI Securities Limited,

Third Floor, Brillanto House,

Road No 13, MIDC,

Andheri (East)

Mumbai – 400 093

research@icicidirect.com

Disclaimer



I/We, , Raj Deepak Singh BE, MBA (Finance), Saif Mukadam BSc, MMS (Finance), Anup Sahu BSc, MBA (Finance) Research Analysts, authors and the names subscribed to this report, hereby certify that all of the views expressed in this research report accurately reflect our views about the subject issuer(s) or securifies. We also certify that no part of our compensation was, is, or will be directly or indirectly related to the specific recommendation(s) or view(s) in this report. It is also confirmed that above mentioned Analysts of this report have not received any compensation from the companies mentioned in the report.

Terms & conditions and other disclosures:

ICICI Securities Limited (ICICI Securities) is a full-service, integrated investment banking and is, inter alia, engaged in the business of stock brokering and distribution of financial products.

ICICI Securities is Sebi registered stock broker, merchant banker, investment adviser, portfolio manager and Research Analyst. ICICI Securities is registered with Insurance Regulatory Development Authority of India Limited (IRDAI) as a composite corporate agent and with PFRDA as a Point of Presence. ICICI Securities Limited Research Analyst SEBI Registration Number – INH000000990. ICICI Securities Limited SEBI Registration is INZ000183631 for stock broker. Registered Office Address: ICICI Venture House, Appasaheb Marathe Marg, Prabhadevi, Mumbai - 400 025. CIN: L67120MH1995PLC086241, Tel: (91 22) 6807 7100. ICICI Securities is a subsidiary of ICICI Bank which is India's largest private sector bank and has its various subsidiaries engaged in businesses of housing finance, asset management, life insurance, general insurance, venture capital fund management, etc. ("associates"), the details in respect of which are available on www.icicibank.com.

Investments in securities market are subject to market risks. Read all the related documents carefully before investing.

Registration granted by Sebi and certification from NISM in no way guarantee performance of the intermediary or provide any assurance of returns to investors. None of the research recommendations promise or guarantee any assured, minimum or risk-free return to the investors.

Name of the Compliance officer (Research Analyst): Mr. Atul Agrawal

Contact number: 022-40701000 E-mail Address: complianceofficer@icicisecurities.com

For any queries or grievances: Mr. Prabodh Avadhoot Email address: headservicequality@icicidirect.com Contact Number: 18601231122

ICICI Securities is one of the leading merchant bankers/ underwriters of securities and participate in virtually all securities trading markets in India. We and our associates might have investment banking and other business relationship with a significant percentage of companies covered by our Investment Research Department. ICICI Securities and its analysts, persons reporting to analysts and their relatives are generally prohibited from maintaining a financial interest in the securities or derivatives of any companies that the analysts cover.

Recommendation in reports based on technical and derivative analysis centre on studying charts of a stock's price movement, outstanding positions, trading volume etc as opposed to focusing on a company's fundamentals and, as such, may not match with the recommendation in fundamental reports. Investors may visit icicidirect.com to view the Fundamental and Technical Research Reports.

Our proprietary trading and investment businesses may make investment decisions that are inconsistent with the recommendations expressed herein.

The information and opinions in this report have been prepared by ICICI Securities and are subject to change without any notice. The report and information contained herein is strictly confidential and meant solely for the selected recipient and may not be altered in any way, transmitted to, copied or distributed, in part or in whole, to any other person or to the media or reproduced in any form, without prior written consent of ICICI Securities. While we would endeavour to update the information herein on a reasonable basis, ICICI Securities is under no obligation to update or keep the information current. Also, there may be regulatory, compliance or other reasons that may prevent ICICI Securities indicate that rating on a particular security has been suspended temporarily and such suspension is in compliance with applicable regulations and/or ICICI Securities policies, in circumstances where ICICI Securities might be acting in an advisory capacity to this company, or in certain other circumstances.

This report is based on information obtained from public sources and sources believed to be reliable, but no independent verification has been made nor is its accuracy or completeness guaranteed. This report and information herein is solely for informational purpose and shall not be used or considered as an offer document or solicitation of offer to buy or sell or subscribe for securities or or other financial instruments. Though disseminated to all the customers simultaneously, not all customers may receive this ire propri at the same time. ICICI Securities will not treat recipients as ustomers simultaneously, not all customers may receive this report at the same time. ICICI Securities will not treat recipients as ustomers simultaneously, not all customers may receive this. Post accurate propriate to your specific circumstances. The securities discussed and this report constitutes investment, legal, accounting and tax advice or a representation that any investment or strategy is suitable or appropriate to your specific circumstances. The securities discussed and sexpressed in this report constitutes investment decisions, based on their own investment objectives, financial positions and needs of specific recipient. This may not be taken in substitution for the exercise of independent judgment by any recipient. The recipient should independently evaluate the investment risks. The value and return on investment may vary because of changes in interest rates, foreign exchange rates or any other reason. ICICI Securities accepts no liabilities whatsoever for any loss or damage of any kind arising out of the use of this report. Past performance is not necessarily a guide to future performance. Investors are advised to see Risk Disclosure Document to understand the risks associated before investing in the securities markets. Actual results may differ materially from those set forth in projections. Forward-looking statements are not predictions and may be subject to change without notice.

ICICI Securities or its associates might have managed or co-managed public offering of securities for the subject company or might have been mandated by the subject company for any other assignment in the past twelve months.

ICICI Securities or its associates might have received any compensation from the companies mentioned in the report during the period preceding twelve months from the date of this report for services in respect of managing or co-managing public offerings, corporate finance, investment banking or merchant banking, brokerage services or other advisory service in a merger or specific transaction.

ICICI Securities or its associates might have received any compensation for products or services other than investment banking or merchant banking or brokerage services from the companies mentioned in the report in the past twelve months.

ICICI Securities encourages independence in research report preparation and strives to minimize conflict in preparation of research report. ICICI Securities or its associates or its analysts did not receive any compensation or other benefits from the companies mentioned in the report or third party in connection with preparation of the research report. Accordingly, neither ICICI Securities nor Research Analysts and their relatives have any material conflict of interest at the time of publication of this report.

Compensation of our Research Analysts is not based on any specific merchant banking, investment banking or brokerage service transactions.

ICICI Securities or its subsidiaries collectively or Research Analysts or their relatives do not own 1% or more of the equity securities of the Company mentioned in the report as of the last day of the month preceding the publication of the research report.

Disclaimer



Since associates of ICICI Securities and ICICI Securities as an entity are engaged in various financial service businesses, they might have financial interests or actual/ beneficial ownership of one percent or more or other material conflict of interest in various companies including the subject company/companies mentioned in this report.

ICICI Securities may have issued other reports that are inconsistent with and reach different conclusion from the information presented in this report.

Neither the Research Analysts nor ICICI Securities have been engaged in market making activity for the companies mentioned in the report.

We submit that no material disciplinary action has been taken on ICICI Securities by any Regulatory Authority impacting Equity Research Analysis activities.

This report is not directed or intended for distribution to, or use by, any person or entity who is a citizen or resident of or located in any locality, state, country or other jurisdiction, where such distribution, publication, availability or use would be contrary to law, regulation or which would subject ICICI Securities and affiliates to any registration or licensing requirement within such jurisdiction. The securities described herein may or may not be eligible for sale in all jurisdictions or to certain category of investors. Persons in whose possession this document may come are required to inform themselves of and to observe such restriction.